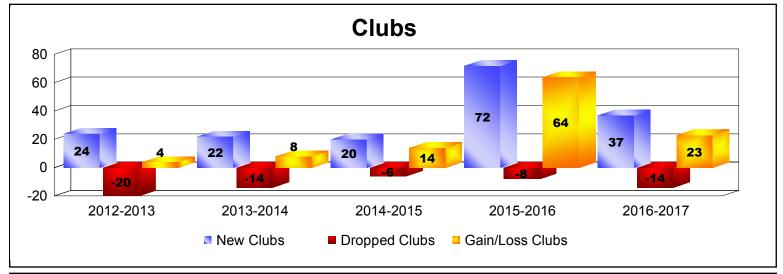
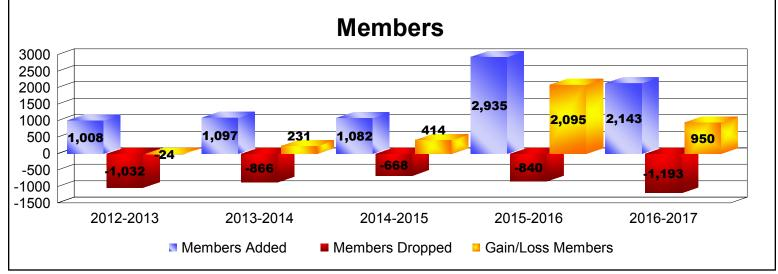
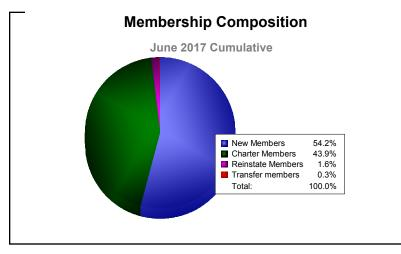
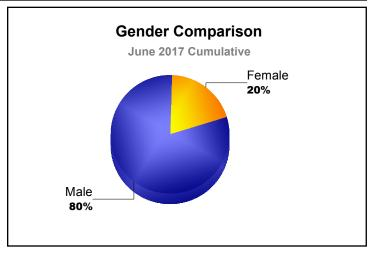
District 325B2 As of June 2017 Cumulative

Year	New Clubs	Dropped Clubs	Gain/ Loss Clubs	New Members	Charter Members	Reinstate Members	Transfer Members	Total Member Added	Total Members Dropped	Gain/ Loss Members
2012-2013	24	-20	4	419	563	25	1	1008	-1032	-24
2013-2014	22	-14	8	458	611	26	2	1097	-866	231
2014-2015	20	-6	14	594	459	24	5	1082	-668	414
2015-2016	72	-8	64	946	1963	20	6	2935	-840	2095
2016-2017	37	-14	23	1161	941	35	6	2143	-1193	950
Average	35	-12	23	716	907	26	4	1653	-920	733









MBR0065 Page 1 of 1 7/21/2017 12:51:30PM